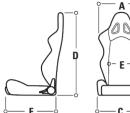
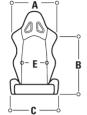
SEATS TECHNICAL SPECIFICATIONS



SHELL



В

MEASURE IN MM

D

C

LEGEND

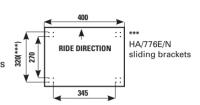
- A ext. max width at shoulders
- B seat bottom to mid shoulders
- C ext. max width of side bolstersD tot. height of seat back
- **E** inner width between lateral torso protections

HARNESS

FIXING

HA/750/N

- F bottom length
- W = side fixing (289 mm)
- Y = bottom fixing (345x270 mm)



| STYLE / RAID2 | | | | | | | | | <u>OMP</u> | ONE |
|------------------|-----|-----|-----|-----|-----|-----|---|---|------------|-----------|
| Tubular steel | 560 | 630 | 510 | 970 | 300 | 560 | 3 | Y | HA/719E/N | HA/776T/N |
| DESIGN 2 | | | | | | | | | <u></u> | |
| Tubular steel | 540 | 640 | 510 | 950 | 310 | 560 | 3 | Y | HA/736E/N | |
| STRADA | | | | | | | | | | |
| Tubular steel | 540 | 640 | 510 | 950 | 310 | 560 | 2 | Υ | | |